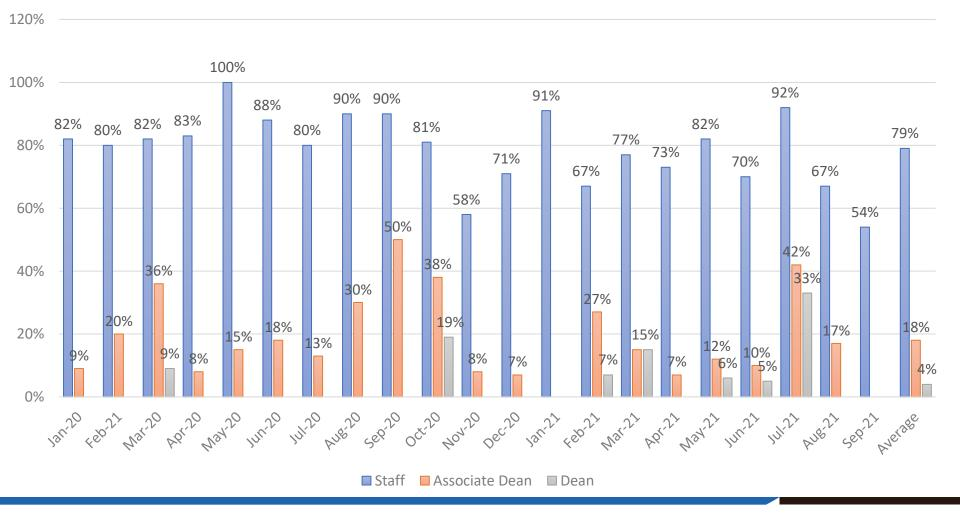
Ph.D. Distributions and Oral Examinations



Ph.D. Thesis Distributions

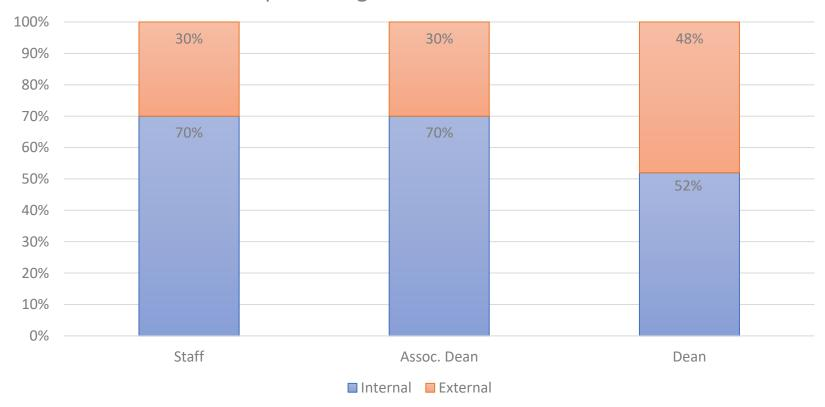
Distributions Requiring Reminders (Percentage)





Ph.D. Thesis Distributions - Examiners

Report Reminders - Internal vs. External Examiners, by percentage of reminders sent

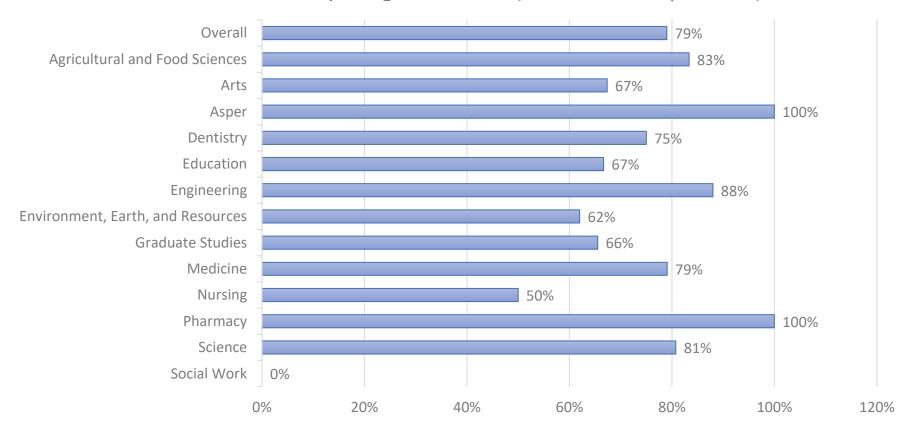




Ph.D. Thesis Distributions

Student Faculty/College

Distributions Requiring Reminders (Jan. 2020 – Sept. 2021)

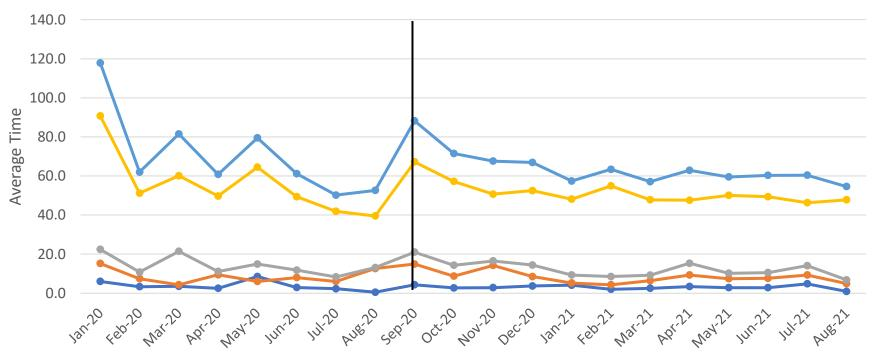


Note: Asper, Dentistry, Pharmacy and Social Work have less than 5 distributions in this period



Ph.D. Thesis Distributions - Timelines





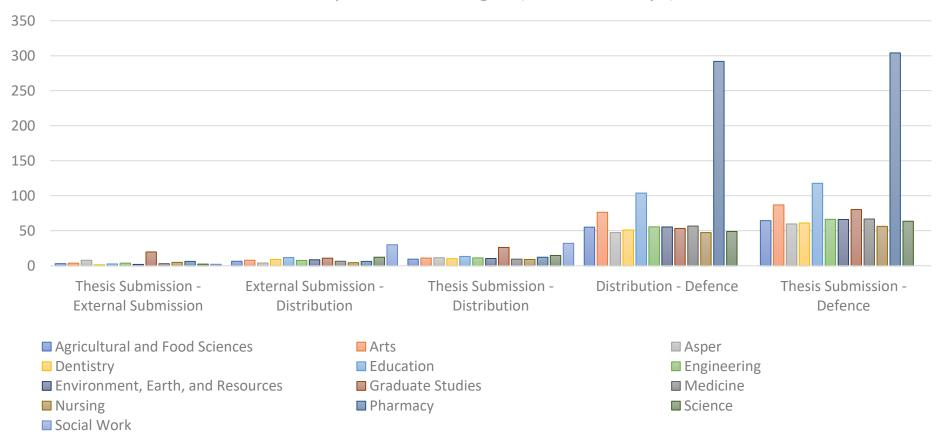
- Submission of Thesis Submission of Prospective External Examiners
- --- Submission of Prospective Externals Thesis Distribution
- Submission of Thesis Thesis Distribution
- Thesis Distribution Oral Examination
- Submission of Thesis Oral Examination



Ph.D. Thesis Distributions - Timelines

Student Faculty/College

Faculty-based Averages (Business Days)

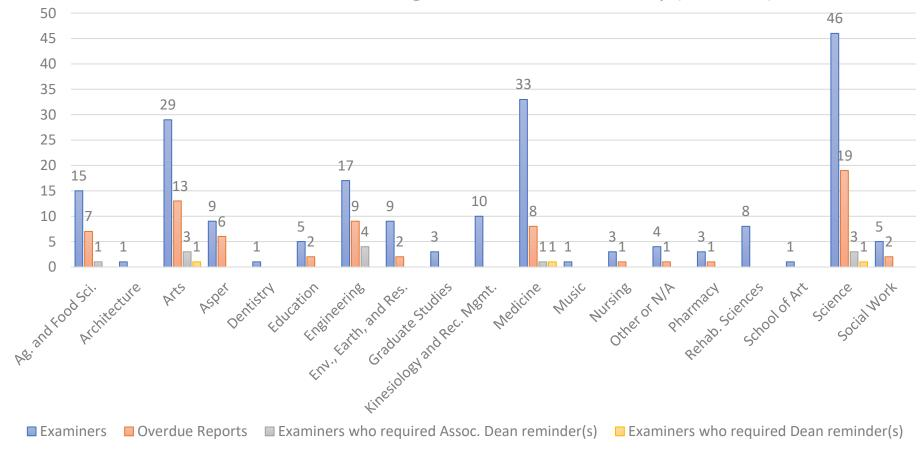




Ph.D. Thesis Distributions - Timelines

Examiner Faculty/College

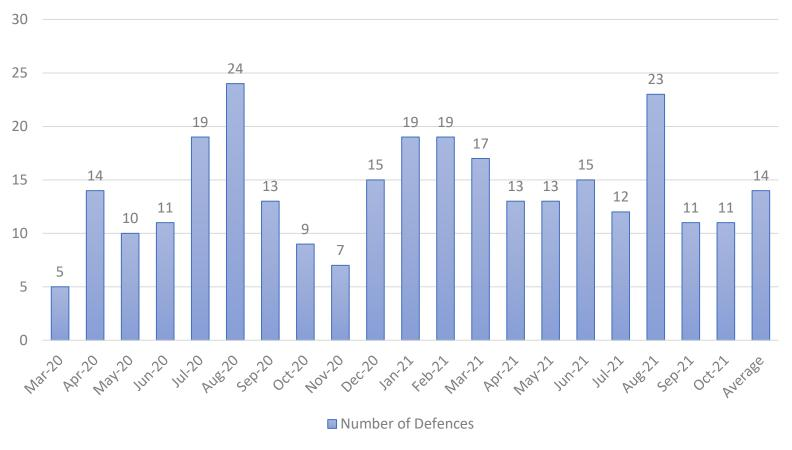
Internal Examiners Serving Outside of Own Faculty (Number)





Ph.D. Oral Examinations

Number per Month (Mar. 22, 2020 – Oct. 2021)







Sample size

Faculty/School	Sample Size
Agricultural and Food Sciences	18
Arts	49
Asper	4
Dentistry	4
Education	9
Engineering	75
Environment, Earth, and Resources	13
Graduate Studies AHS IIS PACS DS	
Medicine	43
Nursing	6
Pharmacy	1
Science	52

